Relaxing Synchronous Composition with Clock Abstraction *

Albert Cohen Louis Mandel Florence Plateau Marc Pouzet Université Paris-Sud 11 and INRIA Saclay - Ile-de-France

Synchronous data-flow languages such as LUSTRE manage infinite sequences or *streams* as basic values. Each stream is associated to a *clock* which defines the instants where the current value of the stream is present as illustrated in the following example (* stands for the absence of relevant value as in [6]).

In synchronous languages [1], a binary composition like x + y expects its two arguments x and y to be synchronous, i.e., to have the same clocks. Clocks are a mean to model different time-scales in the system. The purpose of the clock-calculus in these languages is to check that the actual clock input of a function matches the expected clock and this is mostly a typing problem. In existing synchronous languages, the clock calculus relies on clock equality only.

In [4] we have introduced a way to compose streams which have almost the same clock and can be synchronized through the use of a finite buffer. For example, a stream with clock $w_1 = 111(0101100101)$ can be used later, for example on clock $w_2 = 0(000111)$ since 1's in w_2 appears later than 1's in w_1 and we write $w_1 <: w_2$. This relaxed model is achieved by introducing a subtyping rule in the type system to localise places where some synchronization code must be inserted. Subtyping can be checked when clocks are defined by ultimately periodic infinite binary words [7]. Nevertheless, this check can be costly if the patterns are long, and is in any case restricted to periodic behaviors only.

To achieve this relaxed model on non periodic clocks, the notion of *clock envelopes* has been introduced [5]. These envelopes are abstractions of clocks that give bounds on the number of instants where the stream has been present since the beginning of the execution. An envelope is a set of (not necessarily periodic) clocks and subtyping can be checked by simple arithmetic comparison.

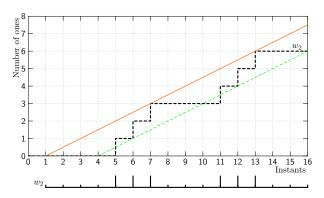
This work presents a new abstraction of clocks. Consider the binary word $w_2 = 0(000111)$. It can be represented graphically by its cumulative function: a rising edge at index i of the chronogram corresponds to the occurrence of a 1 in the word (Figure 1). The abstraction $a_2 = \left\langle -\frac{4}{2}, -\frac{1}{2} \right\rangle \left(\frac{1}{2}\right)$ is represented by two lines, of equation $\frac{1}{2} \times i - \frac{1}{2}$ and $\frac{1}{2} \times i - \frac{4}{2}$. It thus consists in keeping a slope, here $\frac{1}{2}$ and two shifts here $-\frac{1}{2}$ and $-\frac{4}{2}$. The red line gives a upper bound to the top of rising edges, and the green dotted line gives a lower bound to the absence of edge.

In Figure 2, consider that a stream is produced on clock $w_1 = 111(0101100101)$ and consumed on clock w_2 . This is possible through a FIFO because the green line bounding w_1 is above the red line bounding w_2 . The fact that the lines bounding w_1 and w_2 have the same slope ensures that the difference between the number of values produced and consumed is bounded. Thus, a bounded FIFO is enough and its size is the maximal vertical difference between w_1 and w_2 . A correct over-approximation is the vertical distance between the red line of w_1 and the green line of w_2 . Checking subtyping on abstractions is thus done very efficiently by testing the equality of the slopes and comparing the shifts. The size of the buffer is also computed efficiently and is the difference between the shifts.

The present work brings mostly three new contributions with respect to [4, 5]:

• The new definition of clock abstraction allows to abstract clocks which were not considered previously such as those containing a finite number of 1's. For example, the clock 111001011(0) is abstracted

^{*}This work was partially supported by the INRIA research project Synchronics.



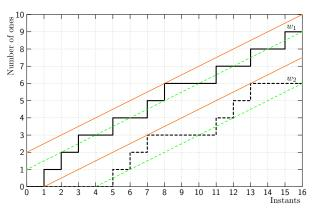


Figure 1: Chronogram of clock w_2 and its abstraction $a_2 = \left\langle -\frac{4}{2}, -\frac{1}{2} \right\rangle \left(\frac{1}{2}\right)$.

Figure 2: Communication through a bounded FIFO, from w_1 (abstracted by $a_1 = \langle 1, 2 \rangle \left(\frac{1}{2}\right)$) to w_2 .

as $\langle 3,6 \rangle$ (0). As a consequence, we are able to abstract any infinite binary words bounded by two ultimately periodic infinite binary words.

- The new abstraction is more precise than the previous one, i.e., the size of the abstraction of a clock is smaller.
- Finally, algebraic properties of this new abstraction have been formalized and proved in the proof assistant CoQ [2]. It has been a strong support to the reflexion and gives confidence in the results we have obtained. These proofs are available at http://www.lri.fr/~plateau/hf109.

Clocks defined as ultimately periodic infinite binary words were introduced to model features which are usually not considered in synchronous languages such as communication delay or the composition through bounded buffers. Clock abstraction are a simple mean allowing to reason in *average* on those clocks. These features are an important concern in hardware design. We are very interested in presenting our work to this community, and relate it to existing methods such as [3, 6].

References

- [1] A. Benveniste, P. Caspi, S.A. Edwards, N. Halbwachs, P. Le Guernic, and R. de Simone. The synchronous languages 12 years later. *Proceedings of the IEEE*, 91(1), January 2003.
- [2] Yves Bertot and Pierre Castran. Interactive Theorem Proving and Program Development Coq'Art: The Calculus of Inductive Constructions. Springer-Verlag, 2004.
- [3] Luca P. Carloni and Alberto L. Sangiovanni-Vincentelli. Coping with latency in soc design. *IEEE Micro*, 22(5):24–35, 2002.
- [4] Albert Cohen, Marc Duranton, Christine Eisenbeis, Claire Pagetti, Florence Plateau, and Marc Pouzet. N-Synchronous Kahn Networks: a Relaxed Model of Synchrony for Real-Time Systems. In ACM International Conference on Principles of Programming Languages, January 2006.
- [5] Albert Cohen, Louis Mandel, Florence Plateau, and Marc Pouzet. Abstraction of Clocks in Synchronous Data-flow Systems. In *The Sixth ASIAN Symposium on Programming Languages and Systems*, Bangalore, India, December 2008.
- [6] Sava Krstic, Jordi Cortadella, Mike Kishinevsky, and John O'Leary. Synchronous elastic networks. In *Proceedings of the Formal Methods in Computer Aided Design*. IEEE Computer Society, 2006.
- [7] Jean Vuillemin. On Circuits and Numbers. Technical report, Digital, Paris Research Laboratory, 1993.

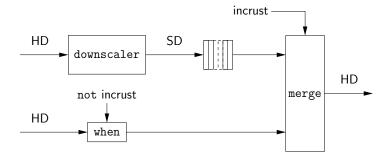
Relaxing Synchronous Composition with Clock Abstraction

Albert Cohen Louis Mandel Florence Plateau Marc Pouzet

Laboratoire de Recherche en Informatique Université Paris-Sud 11 INRIA Saclay – Ile-de-France

HFL - 28-29/03/2009

Motivation: Picture in Picture Example



Incrustation of a Standard Definition (SD) image in a High Definition (HD) one

- ▶ downscaler: reduction of an HD image (1920×1080 pixels) to an SD image (720×480 pixels)
- ▶ when: removal of a part of an HD image
- ▶ merge: incrustation of an SD image in an HD image

Question: programming Kahn Networks with bounded buffers

- delay introduced by the picture in picture in the video processing chain?
- buffer size needed between the downscaler and the merge nodes?

HFL'09 2/29

Synchronous and *n*-Synchronous Model

Synchronous dataflow languages [CP96]

- programming Kahn Networks without buffers
- clocks define instants when data transfers occur
 - > they can be arbitrarily complex
- ► clock calculus: dedicated type system
 - > computes the activation paces
 - > rejects programs that cannot be executed without buffers

n-Synchronous model [CDE $^+$ 06]

- programming Kahn Networks with bounded buffers
- clock calculus with a subtyping rule
 - > rejects programs that cannot be executed with bounded buffers
 - > computes the size of the buffers
 - > computes initial delays to avoid reading in an empty buffer

HFL'09 3/29

Contribution

Previous work:

► *n*-synchrony can be checked on periodic clocks

Contribution:

- dealing with long patterns in periodic clocks
- modeling jitter ("almost periodic" clocks)
- ► modeling nodes execution time

n-synchrony can be checked by abstracting clocks

HFL'09 4/29

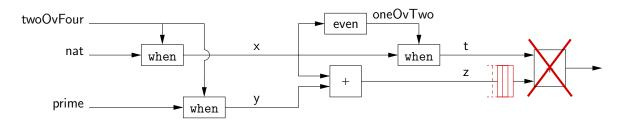
Overview

- 1. Synchronous and $n ext{-Synchronous Models}$
- 2. n-Synchronous Model Formally
- 3. Abstraction of Clocks
- 4. Applications
- 5. Related Work

HFL'09 5/29

Synchronous and n-Synchronous Models

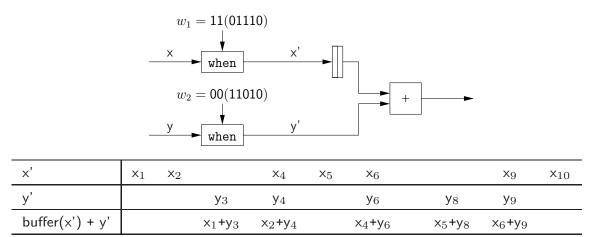
Synchronous Dataflow Languages (Lustre, Signal, Lucid Synchrone)



name	val	ue					clock
nat	0	1	2	3	4	5	 $(1)^{\omega}$
prime	2	3	5	7	11	13	 $(1)^{\omega}$
twoOvFour	1	1	0	0	1	1	 $(1)^{\omega}$
x = nat when twoOvFour	0	1			4	5	 $(1)^\omega$ on twoOvFour
y = prime when two Ov Four	2	3			11	13	 $(1)^\omega$ on twoOvFour
z = x + y	2	4			15	18	 $(1)^\omega$ on twoOvFour
oneOvTwo = even x	1	0			1	0	 $(1)^\omega$ on twoOvFour
$t=x \mathtt{when} \mathtt{oneOvTwo}$	0				4		 $(1)^\omega$ on twoOvFour on oneOvTwo

synchronous operator cannot be applied to z and t: they do not have the same clock here, an infinite buffer would be needed

Relaxing Synchronous Composition



x' and y' can be composed through the introduction of a two places buffer

In the synchronous model, this system is rejected. Adding buffer code by hand is feasible but hard and error-prone. We need a relaxed model of synchrony and a relaxed clock calculus.

HFL'09

Synchronous and $n ext{-Synchronous Models}$

8/29

Relaxing Synchronous Composition

(SUB)
$$\frac{H \vdash e : ck \text{ on } w_1 \quad w_1 <: w_2}{H \vdash e : ck \text{ on } w_2}$$

n-Synchronous model:

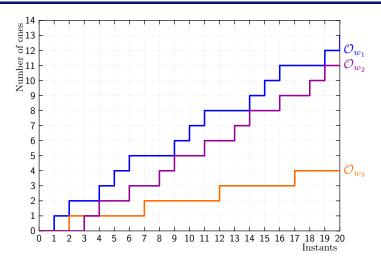
- ▶ w_1 is a subtype of w_2 ($w_1 <: w_2$) means that a flow of clock w_1 can be consumed on clock w_2 through the insertion of a bounded buffer
- ▶ buffers are inserted at each subtyping point
- ▶ buffer size is computed automatically

Previous example:

- lacktriangle as 11(01110)<:00(11010) the consumption of x' on clock w_2 is accepted
- ▶ a two places buffer is automatically inserted

n-Synchronous Model Formally

Clocks as Infinite Binary Words



 $\mathcal{O}_w(i) = \text{cumulative function of 1s of } w$

If a flow is produced on clock w_1 , buffer size needed to consume it on clock w_2 is:

$$size(w_1, w_2) = \max_{i \in \mathbb{N}} (\mathcal{O}_{w_1}(i) - \mathcal{O}_{w_2}(i))$$

Synchronizability (⋈): buffer size is bounded

$$w_1 \bowtie w_2 \stackrel{def}{\Leftrightarrow} \exists b_1, b_2 \in \mathbb{Z}, \forall i, \ b_1 \leq \mathcal{O}_{w_1}(i) - \mathcal{O}_{w_2}(i) \leq b_2$$

 \blacktriangleright previous figure: $w_1 \bowtie w_2$, $w_1 \bowtie w_3$ and $w_2 \bowtie w_3$

Precedence (\leq) : no read in an empty buffer

$$w_1 \leq w_2 \stackrel{def}{\Leftrightarrow} \forall i, \ \mathcal{O}_{w_1}(i) \geq \mathcal{O}_{w_2}(i)$$

ightharpoonup previous figure: $w_1 \leq w_2$, $w_1 \leq w_3$ and $w_2 \not \leq w_3$

Subtyping (<:): flow produced on w_1 can be consumed on w_2

$$w_1 <: w_2 \stackrel{def}{\Leftrightarrow} \exists n \in \mathbb{N}, \forall i, \ 0 \le \mathcal{O}_{w_1}(i) - \mathcal{O}_{w_2}(i) \le n$$

 \blacktriangleright previous figure: $w_1 <: w_2$, $w_1 \not<: w_3$ and $w_2 \not<: w_3$

HFL'09

n-Synchronous Model Formally

12/29

Operators on Words

Composed clocks: $c := w \mid \operatorname{not} w \mid c \text{ on } c$

Operators on flows

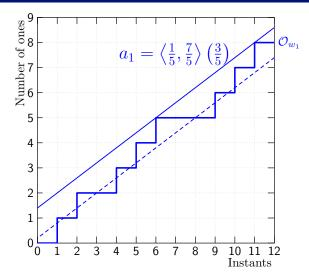
Operators on cumulative functions

- \blacktriangleright negation: $\mathcal{O}_{\textit{not}\ w}(i) = i \mathcal{O}_w(i)$
- ▶ sampling: \mathcal{O}_{w_1} on $w_2(i) = \mathcal{O}_{w_2}(\mathcal{O}_{w_1}(i))$

Abstraction of Clocks

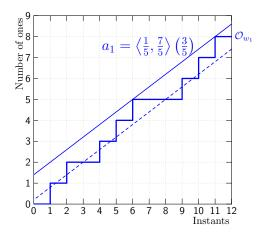
This idea has been introduced in [CMPP08]. We present here an improved abstraction.

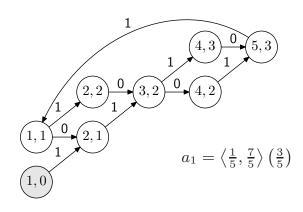
Abstraction of Infinite Binary Words



A word w can be abstracted by two lines: $abs(w) = \left\langle b^{0}, b^{1} \right\rangle(r)$

$$concr\left(\left\langle b^{0},b^{1}\right\rangle (r)\right)\overset{def}{\Leftrightarrow}\left\{ w,\ \forall i\geq1,\ \land\begin{array}{c} w[i]=1\ \Rightarrow\ \mathcal{O}_{w}(i)\leq r\times i+b^{1}\\ w[i]=0\ \Rightarrow\ \mathcal{O}_{w}(i)\geq r\times i+b^{0} \end{array}\right\}$$





- ▶ set of states $\{(i,j) \in \mathbb{N}^2\}$: coordinates in the 2D-chronogram
- ▶ finite number of state equivalence classes
- $\blacktriangleright \text{ transition function } \delta \colon \left\{ \begin{array}{l} \delta(1,(i,j)) = nf(i+1,j+1) & \text{if } j+1 \leq r \times i + b^1 \\ \delta(0,(i,j)) = nf(i+1,j+0) & \text{if } j+0 \geq r \times i + b^0 \end{array} \right.$
- ► allows to check/generate clocks

HFL'09 Abstraction of Clocks 16/29

Clocks Generator (Lucid Synchrone)

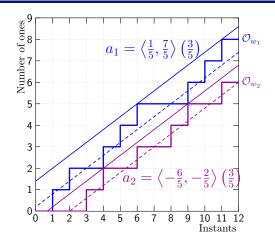
```
type rat = { num: int; den: int; }

let norm { num = n; den = 1; } i j =
    if i > 1 && j >= n then (i - 1, j - n) else (i, j)

let node generate choice b0 b1 r = clk where
    rec i, j = (1,0) fby norm r (i+1) (if clk then j + 1 else j)
    and one = rat (j + 1) <=.. r *.. (rat i) +.. b1
    and zero = rat j >=.. r *.. (rat i) +.. b0
    and clk = choice one zero

let node early b0 b1 r = generate (fun x y -> x) b0 b1 r

let node late b0 b1 r = generate (fun x y -> not y) b0 b1 r
```



Synchronizability: $r_1 = r_2 \Leftrightarrow \left\langle b^0_1, b^1_1 \right\rangle (r_1) \bowtie^{\sim} \left\langle b^0_2, b^1_2 \right\rangle (r_2)$

 $\text{Precedence: } b^1{}_2 - b^0{}_1 < 1 \Rightarrow \left\langle b^0{}_1, b^1{}_1 \right\rangle(r) \preceq^{\sim} \left\langle b^0{}_2, b^1{}_2 \right\rangle(r)$

Subtyping: $a_1 <:^{\sim} a_2 \Leftrightarrow a_1 \bowtie^{\sim} a_2 \wedge a_1 \preceq^{\sim} a_2$

ightharpoonup proposition: $abs(w_1) <:^{\sim} abs(w_2) \Rightarrow w_1 <: w_2$

 \triangleright buffer: $size(a_1, a_2) = |b^1_1 - b^0_2|$

HFL'09 Abstraction of Clocks 18/29

Abstract Operators

Abstraction of a composed clock:

$$abs(not w) = not^{\sim} abs(w)$$

 $abs(c_1 on c_2) = abs(c_1) on^{\sim} abs(c_2)$

Operators definition:

- $\begin{array}{l} \blacktriangleright \ \left\langle b^{0}{}_{1},b^{1}{}_{1}\right\rangle (r_{1}) \ \ \text{on}^{\, \sim} \ \left\langle b^{0}{}_{2},b^{1}{}_{2}\right\rangle (r_{2}) = \left\langle b^{0}{}_{12},\ b^{1}{}_{12}\right\rangle (\ r_{1}\times r_{2}) \\ \text{with} \quad b^{0}{}_{12} = b^{0}{}_{1}\times r_{2} + b^{0}{}_{2}, \quad b^{1}{}_{12} = b^{1}{}_{1}\times r_{2} + b^{1}{}_{2} \\ \text{and} \quad b^{0}{}_{1} \leq 0, \quad b^{0}{}_{2} \leq 0 \end{array}$

Correctness property:

$$egin{array}{lll} {\it not} \ w & \in & concr({\it not}^\sim abs(w)) \ c_1 \ {\it on} \ c_2 & \in & concr(abs(c_1) \ {\it on}^\sim abs(c_2)) \end{array}$$

Formalization in a Proof Assistant

Most of the properties have been proved in Coq

► example of property

```
Property on_absh_correctness:
forall (w1:ibw) (w2:ibw),
forall (a1:abstractionh) (a2:abstractionh),
forall H_wf_a1: well_formed_abstractionh a1,
forall H_wf_a2: well_formed_abstractionh a2,
forall H_a1_eq_absh_w1: in_abstractionh w1 a1,
forall H_a2_eq_absh_w2: in_abstractionh w2 a2,
in_abstractionh (on w1 w2) (on_absh a1 a2).
```

number of Source Lines of Code

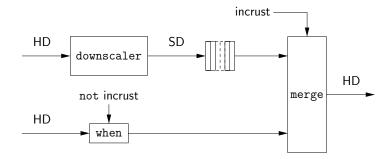
> specifications: about 1600 SLOC

proofs: about 5000 SLOC

HFL'09 Abstraction of Clocks 20/29

Applications

Back to the Picture in Picture Example



▶ abstraction of downscaler output:

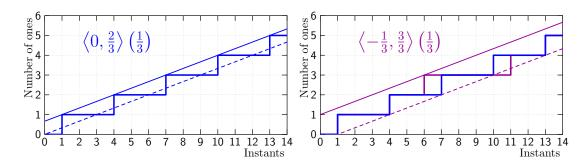
$$\begin{array}{l} abs((10100100) \ on \ 0^{3600}(1) \ on \ (1^{720}0^{720}1^{720}0^{720}1^{720}0^{720}1^{720}0^{720}1^{720})) \\ = \left<0, \frac{7}{8}\right>\left(\frac{3}{8}\right) \ on^{\sim} \ \left<-3600, -3600\right>(1) \ on^{\sim} \ \left<-400, 480\right>\left(\frac{4}{9}\right) = \left<-2000, -\frac{20153}{18}\right>\left(\frac{1}{6}\right) \end{array}$$

▶ minimal delay and buffer:

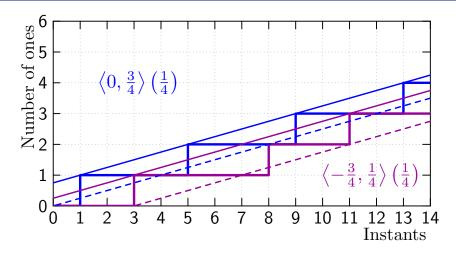
	delay	buffer size
exact result	9.598~(pprox time to receive 5~HD lines)	$192~240~(\approx 267~\mathrm{SD~lines})$
abstract result	11~995~(pprox time to receive 6 HD lines)	$193~079~(\approx 268~{\rm SD~lines})$

HFL'09 Applications 22/29

Modeling Jitter

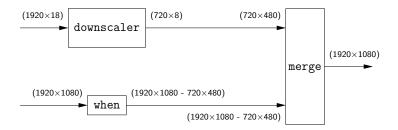


- ▶ set of clock of rate $r=\frac{1}{3}$ and jitter 1 can be specified by $\left\langle -\frac{1}{3},\frac{3}{3}\right\rangle \left(\frac{1}{3}\right)$



- ► f must be executed 1 cycle over 4 and its execution takes between 2 and 3 cycles
- $\blacktriangleright \ f :: \forall \alpha.\alpha \ \mathrm{on}^{\sim} \ \left\langle 0, \tfrac{3}{4} \right\rangle \left(\tfrac{1}{4} \right) \rightarrow \alpha \ \mathrm{on}^{\sim} \ \left\langle -3, -2 \right\rangle \left(1 \right) \ \mathit{on}^{\sim} \ \left\langle 0, \tfrac{3}{4} \right\rangle \left(\tfrac{1}{4} \right)$

HFL'09 Applications 24/29



Synchronous Data Flow Graphs (SDF): special case of Kahn networks

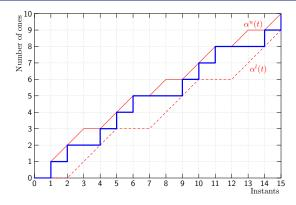
- specify on the wires the number of values consumed and produced by each node at each activation
- ▶ balance equations allow to check that buffers needed are bounded
- static scheduling algorithm allows to compute buffer size

Cyclo Static Data Flow: generalization of SDF

specify number of values produced and consumed as periodic sequences

HFL'09 Related Work 26/29

Real-Time Calculus [TCG+01]



Method used to obtain bounds on delay and buffers in distributed embedded systems

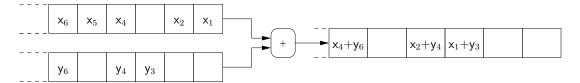
Based on bounding cumulative functions but with respect to a sliding window

- lacktriangle arrival curves $(\alpha^l(t), \alpha^u(t))$ characterize event streams
- lacktriangle service curves $(eta^l(t),\,eta^u(t))$ characterize nodes

Other similarities

- lacktriangle buffer size: maximal vertical distance between $lpha^u(t)$ and $eta^l(t)$
- lacktriangle delay: maximal horizontal distance between $lpha^u(t)$ and $eta^l(t)$

Latency Insensitive Design [CMSV01]



Method used to define synchronous circuits that tolerate any variation of the data transfer latency

- design synchronous IPs and interconnect them
- ▶ analysing the sum of delays and initial values on each cycle indicates whether the system is alive
- ▶ elastic circuits dynamic schedule [KCKO06, LCSC07]: to handle latency, every wire is transformed into a channel carrying data and control bits
- ▶ k-periodic static schedule [BdSM07]: maximize rate and minimize storage elements by insertion of fractional registers and computation of an explicit schedule

HFL'09 Related Work 28/29

Conclusion

- ► *n*-synchronous model allows a more flexible composition of nodes in Synchronous Dataflow Systems
- ▶ abstraction of clocks allows to use this model on systems involving jitter and execution time, and to treat efficiently clocks with long periodic patterns
- correctness of abstract relations and operators have been proved in Coq
- ► Current work: integration in the LUCID SYNCHRONE dataflow synchronous language

 $\verb|http://www.lri.fr/~plateau/hf109/|$

HFL'09 29/29

References

- [BdSM07] Julien Boucaron, Robert de Simone, and Jean-Vivien Millo, Formal methods for scheduling of latency-insensitive designs, EURASIP Journal on Embedded Systems Issue 1 (2007), no. ISSN:1687-3955, 8 – 8.
- [CDE+06] A. Cohen, M. Duranton, Ch. Eisenbeis, C. Pagetti, F. Plateau, and M. Pouzet, N-Synchronous Kahn Networks: a Relaxed Model of Synchrony for Real-Time Systems, ACM International Conference on Principles of Programming Languages, January 2006.
- [CMPP08] A. Cohen, L. Mandel, F. Plateau, and M. Pouzet, Abstraction of Clocks in Synchronous Data-flow Systems, The Sixth ASIAN Symposium on Programming Languages and Systems, December 2008.
- [CMSV01] L. P. Carloni, K. L. McMillan, and A. L. Sangiovanni-Vincentelli, Theory of latency-insensitive design, IEEE Trans. on CAD of Integrated Circuits and Systems 20 (2001), no. 9, 1059–1076.
- [CP96] P. Caspi and M. Pouzet, Synchronous Kahn Networks, ACM SIGPLAN International Conference on Functional Programming, May 1996.
- [KCKO06] S. Krstic, J. Cortadella, M. Kishinevsky, and J. O'Leary, Synchronous elastic networks, Proceedings of the Formal Methods in Computer Aided Design, 2006.
- [LCSC07] C. Li, R. Collins, S. Sonalkar, and L. P. Carloni, Design, implementation, and validation of a new class of interface circuits for latency-insensitive design,
 - Proceedings of the 5th IEEE/ACM International Conference on Formal Methods and Models for Codesign, IEEE Computer Society, 2007, pp. 13–22.
- [LM87] E. Lee and D. Messerschmitt, Synchronous dataflow, IEEE Trans. Comput. **75** (1987), no. 9.
- [TCG⁺01] L. Thiele, S. Chakraborty, M. Gries, Er Maxiaguine, and J. Greutert, Embedded software in network processors models and algorithms, In First Workshop on Embedded Software, LNCS 2211, Springer Verlag, 2001, pp. 416–434.